





Summer activity pack Oral Health for Children

Whittington Health NHS Trust Oral Health Promotion Team



Why is the food we eat so important?



Foods That Help Keep Teeth Clean And Healthy Include:

- 1. Fruits and vegetables: Crunchy, raw fruits and vegetables, such as apples and carrots, can help remove bacteria that adheres to the surface of the teeth.

 Melons, celery, pears, and cucumbers that have high water content also help clean teeth and promote overall health.
- 2. Protein: Lean meats, such as chicken, turkey, and white fish are a good source of protein, which helps strengthen tooth enamel. Nuts and low-sugar peanut butter also provide protein and are a quick energy source for kids.
- 3. Calcium-rich products: Low-fat dairy products, such as yogurt and skim milk, are excellent sources of calcium, which is crucial for building strong teeth. Cheese not only delivers calcium, but lingers on teeth and protects them, as well as providing protein and promoting saliva flow.

Some foods make teeth more susceptible to cavities and should be limited or avoided, if possible. Limiting the intake of certain foods and drinks will lessen your child's risk for tooth decay.

Sugary drinks: juices, fizzy drinks and drinks containing large amounts of sugar and should be limited. Even regular milk, especially flavoured milk, contains sugar and should be consumed moderately.

- 1. Chewy or sticky foods: Hard or chewy sweets and dried fruits bars can stick to teeth and, if frequently eaten and allowed to remain on teeth without brushing, can lead to decay.
- 2. Desserts: Cookies, cakes, ice cream, and other sweets should be eaten in moderation. If possible, give sweet treats directly after a meal instead of as a snack, since more saliva is present in the mouth after a meal and can help clear away the sugar particles.
- 3. Acidic foods and drinks: Citrus fruits and tomatoes contain acid that can wear away tooth enamel if consumed too frequently. Consuming acidic foods and drinks with other foods as part of a meal will minimise the acid and protect the teeth.

Your body is a complex machine. The foods we choose can affect or health and teeth.





Tooth-friendly foods

4


Foods that are damaging for teeth

- ✓ Water
- Milk
- ✓ Fresh fruit
- ✓ Vegetables
- ✓ Low-fat cheese
- ✓ Breadsticks
- ✓ Low-fat savoury crackers
- ✓ Plain unsweetened yoghurt

- X Sweets and chocolate
- X Dried fruit (e.g. raisins)
- X Biscuits and cake
- Ice cream
- X Sugary cereal and cereal bars
- X Fizzy drinks
- X Fruit juice and squash
- ✗ Sweetened yoghurt
- ✗ Squeezable food pouches
- ✗ Jams, preserves, honey
- ✗ Smoothies
- ✗ Syrups and sweet sauces



Draw yourself smiling





Brushing My Teeth

Brushing my teeth is really important to keep them healthy and strong.



First I take my toothbrush.



Then I add a pea size amount of fluoride toothpaste.



I brush the back teeth.



I brush the front teeth for 2 minutes in total.



Then I spit into the sink but do not rinse my mouth.



A Tooth-Brushing Song

This Is the Way We Brush Our Teeth Sung to the tune of "Here We Go 'round the Mulberry Bush"



This is the way we brush our teeth,
Brush our teeth, brush our teeth.
This is the way we brush our teeth
Cleaning top and bottom.
This is the way we brush our teeth
Brush our teeth, brush our teeth.
This is the way we brush our teeth,

Cleaning in and out.

This is the way we brush our teeth,
Brush our teeth, brush our teeth.
This is the way we brush our teeth,
Cleaning where we chew.
This is the way we brush our teeth,
Brush our teeth, brush our teeth.
This is the way we brush our teeth,

Now we smile all day



<u>♣ Top tips for a healthy teeth</u>

- Brush your teeth and gums for at least 2 minutes last thing at night and at one other time during the day.
 - Use only a pea-sized amount of fluoride toothpaste.
 - A gentle circle method is the most effective way of plaque removal.
- Spit do not rinse your mouth with water after brushing.
 Avoid tooth brushing immediately after eating acidic foods or drinks (eg: grapefruit, lemons, orange juice or jams) as the enamel on the teeth is at its softest.







Visiting the dentist



What Does the Dentist Do?

The dentist is a doctor who is specially trained to care for teeth. When you visit for a checkup, your dentist will

- Look at your teeth and gums to check for any problems.
- •The dentist also wants to make sure your teeth are developing properly as you grow.
 - •The dentist will show you how to brush your teeth

It's important to visit your dentist every 6 months to make sure you're taking good care of your teeth and that your teeth and gums are healthy.

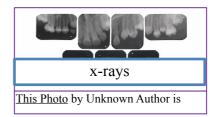
What Happens at the Dentist's Surgery?

After your name is called in the waiting room, you will go into the dental surgery room and sit down in a big, comfortable chair that is like a huge recliner. The chair will have a place to rest your head and lots of room for you to stretch out your legs. Next to the chair may be a little sink with a cup that you can use to rinse out your mouth as your teeth are being cleaned.

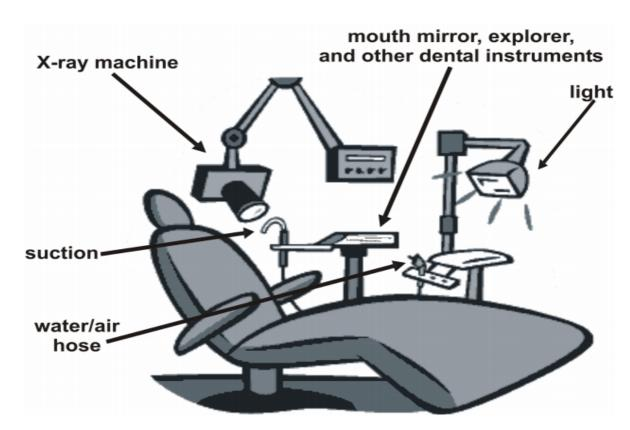


Checking for Cavities

During your visit, the dentist might take X-rays, or pictures, of your teeth. X-



rays are like superhuman vision. They can show cavities hiding between your teeth and problems beneath your gums. A **cavity** is a decayed, or rotted, part of a tooth.



Mouth mirror



Bib



Protective glasses



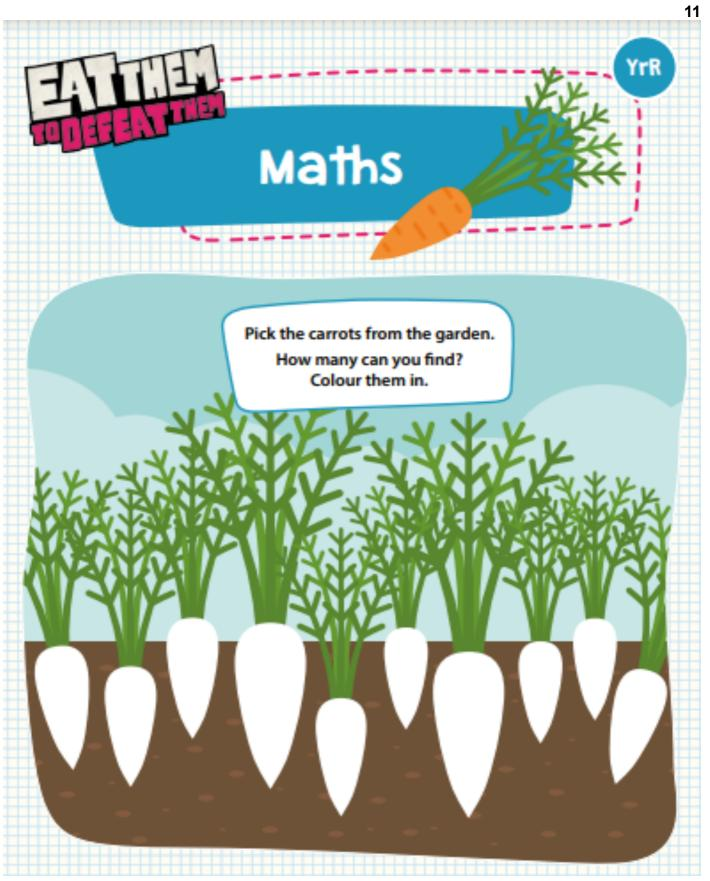


Draw your favourite healthy food on the plate below



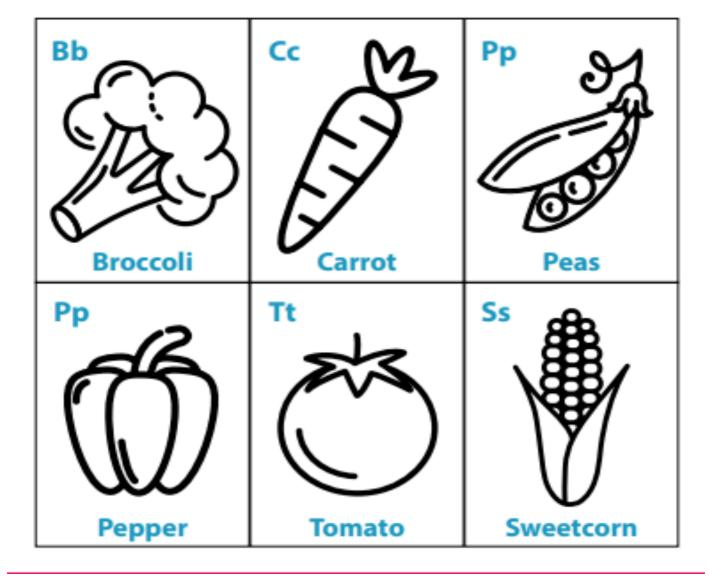














'Aggie the Alien' needs your help!!




When 'Aggie the Alien' went to the dentist, her dentist said as well as brushing her teeth 'twice a day', Aggie must try to avoid eating sugary food and drinking sugary drinks in between her meals.

Can you help 'Aggie the Alien' choose a healthy snack and drink from the choices below? Circle your answers.

Plain rice Cheese Apples Chocolate cakes Plain **Biscuits** Cake Pinea popcorn pple Breadsticks Raisins Oranges plain crackers Water Milk Juice Fizzy Drinks Flavoured Water Thank you

Answers: Cheese, apples, Plain rice cakes, Plain popcorn, Pineapple, Breadsticks, Oranges, plain crackers, water & milk.



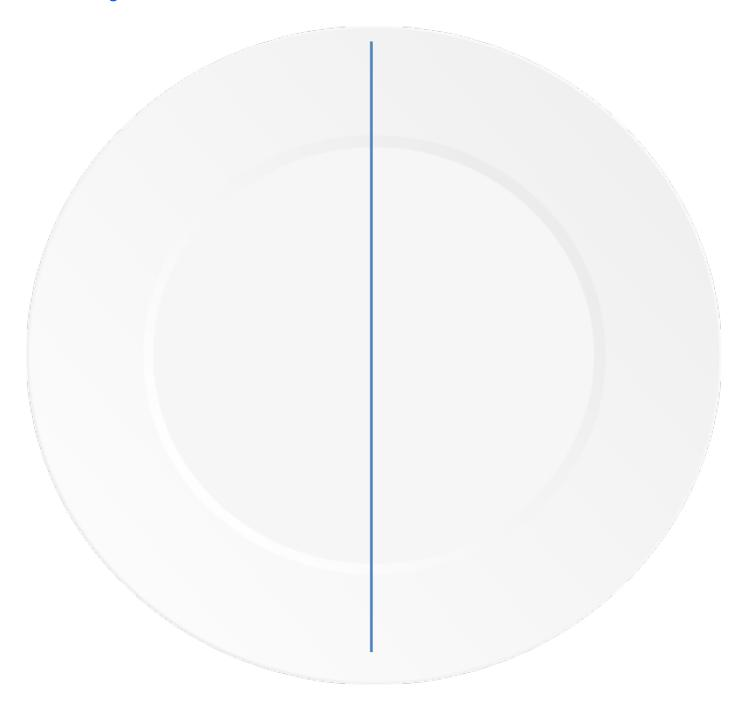




Cut out the pictures below and sort into the correct side of the plate



Healthy food



Unhealthy food

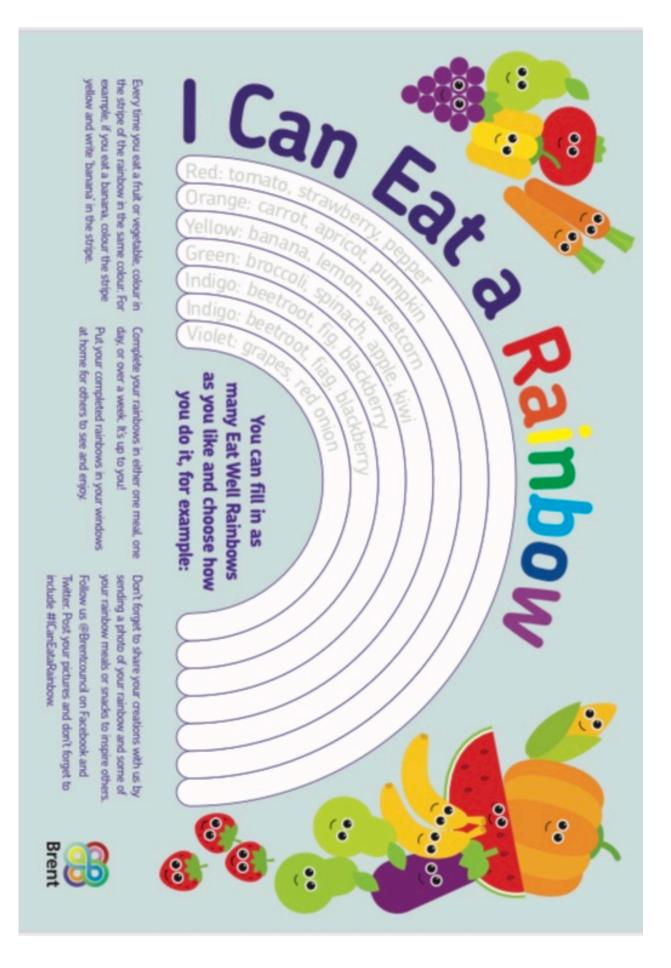




H P C B T H X W Q P G E K C G Z В Z OEPK OHXG S ARE TEGE NHQI Z R Q K G HHUQL Z C В D R C TGUOE D Z R PH S T O S U E X 0 В S 0 H R В D G B Α RYOU В Т 0 C S ZUBN YWDF YLZOPNFSGN YTEIDR SNAEBMVYAHDRXMLAMZQYZVSR

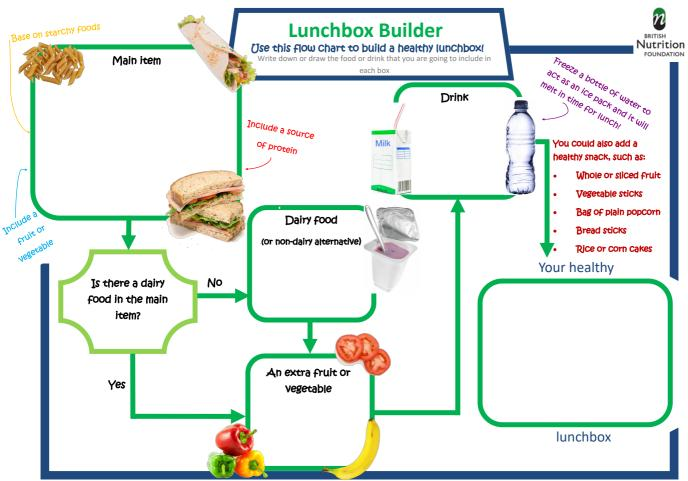
Diet Carrots Peas Nuts Butter **Tomatoes** Fruit Vegetables Carbohydrates Minerals Vitamins Protein Fat Potatoes Beans Fish Meat Eggs







Foods that a healthy lunch box should include
A portion of lean meat, fish, eggs or beans, for example ham, chicken, beef, tuna, egg or hummus. A drink, for example unsweetened fruit juice, semi-skimmed milk or water.



This resource is designed for consumers who want to find out more about healthy eating. Last reviewed December 2016.



Here are some tasty and healthy snack ideas!













புளோரைடு பற்பசையைப் பயன்படுத்தி ஒரு நாளைக்கு இரண்டு முறை பல் இரண்டு முறை பல் தலக்கவும். பின்னர் நீங்கள் தலக்கள் பல்பசையை வெளியே உங்கள் பல்பசையை வெளியே துப்பி முடிந்ததும் மறுபடி அலச துப்பி முடிந்ததும் மறுபடி





Brush your teeth twice a day using a Fluoride toothpaste. Spit don't rinse!

ફ્લોરાઇડ ટૂથપેસ્ટનો ઉપયોગ કરીને દિવસમાં બે વખત તમારા દાંત સાફ કરો. પછી જ્યારે તમે સમાપ્ત કરો ત્યારે તમારા દાંતની પેસ્ટને થૂંકી નાંખો, પરંતુ, કોગળા ન કરો!

Czyść zęby dwa razy dziennie używając pasty z fluorem. Następnie, kiedy skończysz, wypluj ale nie płucz!

ਫਲੋਰਾਈਡ ਟੁੱਥਪੇਸਟ ਦੀ ਵਰਤੋਂ ਕਰਦੇ ਹੋਏ ਦਿਨ ਵਿੱਚ ਦੋ ਵਾਰੀ ਆਪਣੇ ਦੰਦਾਂ ਉੱਤੇ ਬੁਰਸ਼ ਕਰੋ। ਫੇਰ ਜਦੋਂ ਤੁਸੀਂ ਆਪਣੇ ਟੁੱਥ ਪੇਸਟ ਨੂੰ ਥੁੱਕ ਰਾਹੀਂ ਪੂਰਾ ਬਾਹਰ ਕੱਢ ਦਿੰਦੇ ਹੋ, ਤਾਂ ਕੁਰਲੀ ਨਾ ਕਰੋ।

Caday ama rumeyso ilkahaaga laba jeer maalintii adigoo isticmaalaya daawada cadayga ilkaha ee Fluoride leh. Kadib markaad dhamaysatid waa tufi kartaa daawada ilkaha ee laakiin ha biyo raacsiin!







Brush your teeth twice a day using a Fluoride toothpaste. Then when you have finished spit your toothpaste out, but do not rinse!

ફ્લોરાઇડ ટૂથપેસ્ટનો ઉપયોગ કરીને દિવસમાં બે વખત તમારા દાંત સાફ કરો. પછી જ્યારે તમે સમાપ્ત કરો ત્યારે તમારા દાંતની પેસ્ટને થૂંકી નાંખો, પરંતુ, કોગળા ન કરો! Caday ama rumeyso ilkahaaga laba jeer maalintii adigoo isticmaalaya daawada cadayga ilkaha ee Fluoride leh. Kadib markaad dhamaysatid waa tufi kartaa daawada ilkaha ee laakiin ha biyo raacsiin!

ਫਲੋਰਾਈਡ ਟੁੱਥਪੇਸਟ ਦੀ ਵਰਤੋਂ ਕਰਦੇ ਹੋਏ ਦਿਨ ਵਿੱਚ ਦੋ ਵਾਰੀ ਆਪਣੇ ਦੰਦਾਂ ਉੱਤੇ ਬੁਰਸ਼ ਕਰੋ। ਫੇਰ ਜਦੋਂ ਤੁਸੀਂ ਆਪਣੇ ਟੁੱਥ ਪੇਸਟ ਨੂੰ ਥੁੱਕ ਰਾਹੀਂ ਪੂਰਾ ਬਾਹਰ ਕੱਢ ਦਿੰਦੇ ਹੋ, ਤਾਂ ਕੁਰਲੀ ਨਾ ਕਰੋ।

Czyść zęby dwa razy dziennie używając pasty z fluorem. Następnie, kiedy skończysz, wypluj ale nie płucz!







Oral health session



Time: Wednesday Aug 18, 2021

@ 1:30 PM

Join Zoom Meeting





https://us02web.zoom.us/j/81126628346?pw d=ZHo4S1hmSXcrR1ZDYzRTa1p3eWNZUT09


Meeting ID: 811 2662 8346

Passcode: kidsclub

The oral health promotion team would like to invite you to join us.

Topics covered. –

What do we have teeth .Toothbrushing, Guess the sugar amount . story time .





By The Oral Health Promotion Team Whittington Health Community Dental Service

Patient advice and liaison service (PALS)

If you have a compliment, complaint or concern please contact our PALS team on 020 7288 5551 or whh-tr.whitthealthPALS@nhs.net

If you need a large print, audio or translated copy of this leaflet please contact us on 020 7288 3182. We will try our best to meet your needs.

I

Whittington Health NHS Trust Magdala Avenue London N19 5NF Phone: 020 7272 3070 www.whittington.nhs.uk

Date published: 07/07/2021 Review date: 07/07/2022 Ref: SC/DentServ/HAPOHC/01

© Whittington Health Please recycle

